





The International Plant Genetic Resources Institute (IPGRI) is an autonomous international scientific organization operating under the aegis of the Consultative Group on International Agricultural Research (CGIAR). The international status of IPGRI is conferred under an Establishment Agreement which, by March 1997, had been signed by the Governments of Algeria, Australia, Belgium, Benin, Bolivia, Brazil, Burkina Faso, Cameroon, Chile, China, Congo, Costa Rica, Côte d'Ivoire, Cyprus, Czech Republic, Denmark, Ecuador, Egypt, Greece, Guinea, Hungary, India, Indonesia, Iran, Israel, Italy, Jordan, Kenya, Malaysia, Mauritania, Morocco, Pakistan, Panama, Peru, Poland, Portugal, Romania, Russia, Senegal, Slovak Republic, Sudan, Switzerland, Syria, Tunisia, Turkey, Uganda and Ukraine. IPGRI's mandate is to advance the conservation and use of plant genetic resources for the benefit of present and future generations. IPGRI works in partnership with other organizations, undertaking research, training and the provision of scientific and technical advice and information, and has a particularly strong programme link with the Food and Agriculture Organization of the United Nations. Financial support for the research agenda of IPGRI is provided by the Governments of Australia, Austria, Belgium, Canada, China, Denmark, Finland, France, Germany, India, Italy, Japan, the Republic of Korea, Luxembourg, Mexico, the Netherlands, Norway, the Philippines, Spain, Sweden, Switzerland, the UK and the USA, and by the Asian Development Bank, CTA, European Union, IDRC, IFAD, Interamerican Development Bank, UNDP and the World Bank.

Citation

IPGRI, UPOV, OIV. 1997. Descriptors for Grapevine (*Vitis* spp.). International Union for the Protection of New Varieties of Plants, Geneva, Switzerland/Office International de la Vigne et du Vin, Paris, France/International Plant Genetic Resources Institute, Rome, Italy.

ISBN 92-9043-352-3

This publication is available to download in portable document format from URL: http://www.cgiar.org/ipgri/

IPGRIUPOVOIVVia delle Sette Chiese 14234, Ch. des Colombettes18, r00145 Rome1211 Geneva 207500ItalySwitzerlandFram

OIV 18, rue d'Aguesseau 75008 Paris France

© International Plant Genetic Resources Institute 1997

CONTENTS

PREFACE		
DE	FINITIONS AND USE OF THE DESCRIPTORS	1
PA	SSPORT	3
1.	Accession descriptors	3
2.	Collecting descriptors	4
GE	NEBANK MANAGEMENT	8
3.	Plant management descriptors	8
EN	VIRONMENT AND SITE	10
4.	Characterization and/or evaluation site descriptors	10
	Collecting and/or characterization/evaluation site environment descriptors	12
CH	IARACTERIZATION	21
6.	Plant descriptors	21
EV	ALUATION	39
7.	Plant descriptors	39
8.	Abiotic stress susceptibility	43
9.	Biotic stress susceptibility	44
10.	Biochemical markers	48
11.	Molecular markers	48
12.	Cytological characters	49
13.	Identified genes	49
RE	FERENCES	50
CC	ONTRIBUTORS	51
AC	CKNOWLEDGEMENTS	58
A٢	NEX I: Multi-crop Passport Descriptors	59
En	coding and description of the phenological stages of grapevine	pocket

PREFACE

Descriptors for Grapevine (Vitis spp.) is a revision of the original IBPGR publication **Descriptors for Grape** (1983). This new list has been developed in collaboration with the Office International de la Vigne et du Vin (OIV) and the International Union for the Protection of New Varieties of Plants (UPOV). The list follows the recommendations of the UPOV Subgroup of the Technical Working Party on grape held at Conegliano, Italy in 1996 on the Characterization and Evaluation categories. An updated and slightly modified list was prepared in the internationally accepted IPGRI format for descriptor lists and subsequently sent to a number of experts for their comments. A full list of the names and addresses of those involved is given in 'Contributors'. In the present list the 1983 descriptor numbers are given in parentheses beside the present descriptors, for cross-referencing purposes.

IPGRI encourages the collection of data for descriptors on the first four categories of this list – *Passport, Management, Environment and Site, Characterization* – and endorses data in these categories as those that should be available for any accession. However, the number of each of the site and environment descriptor types used will depend on the crop and their importance to the crop's description. Descriptors listed under *Evaluation* allow for a more detailed description of the accession's characters, but generally require replicated site and time trials.

Although the suggested coding should not be regarded as the definitive scheme, this format represents an important tool for a standardized characterization system and it is promoted by IPGRI throughout the world.

This descriptor list is intended to be comprehensive for the descriptors that it contains. This approach assists with the standardization of descriptor definitions. IPGRI does not, however, assume that each curator will document accessions of their collection utilizing all descriptors given. Descriptors should be used when they are useful to the curator for the management and maintenance of the collection and/or to the users of the plant genetic resources. Minimum, highly discriminating descriptors are marked with stars (\star).

This descriptor list provides an international format and thereby produces a universally understood `language' for plant genetic resources data. The adoption of this scheme for data encoding, or at least the production of a transformation method to convert other schemes into the IPGRI format, will produce a rapid, reliable and efficient means for information storage, retrieval and exchange, and will assist with the utilization of germplasm. It is recommended, therefore, that information should be produced by closely following the descriptor list with regard to: ordering and numbering descriptors, using the descriptors specified, and using the descriptor states recommended.

A new feature of the present publication is the inclusion of a separate list of **Encoding and** description of the phenological stages of grapevine according to the extended BBCH scale.

Annex I contains multicrop passport descriptors developed jointly by IPGRI and FAO, to provide consistent coding schemes for common passport descriptors across crops. These aim to be compatible with both future IPGRI crop descriptors lists and the FAO World Information and Early Warning System (WIEWS) on plant genetic resources.

Any suggestions on the Descriptors for Grapevine will be highly appreciated by IPGRI, UPOV and OIV.

DEFINITIONS AND USE OF THE DESCRIPTORS

IPGRI now uses the following definitions in genetic resources documentation:

Passport descriptors: These provide the basic information used for the general management of the accession (including the registration at the genebank and other identification information) and describe parameters that should be observed when the accession is originally collected.

Management descriptors: These provide the basis for the management of accessions in the genebank and assist with their multiplication and regeneration.

Environment and site descriptors: These describe the environmental and site-specific parameters that are important when characterization and evaluation trials are held. They can be important for the interpretation of the results of those trials. Site descriptors for germplasm collecting are also included here.

Characterization descriptors: These enable an easy and quick discrimination between phenotypes. They are generally highly heritable, can be easily seen by the eye and are equally expressed in all environments. In addition, these may include a limited number of additional traits thought desirable by a consensus of users of the particular crop.

Evaluation descriptors: Many of the descriptors in this category are susceptible to environmental differences but are generally useful in crop improvement and others may involve complex biochemical or molecular characterization. They include yield, agronomic performance, stress susceptibilities and biochemical and cytological traits.

Characterization will normally be the responsibility of genebank curators, while evaluation will typically be carried out elsewhere (possibly by a multidisciplinary team of scientists). The evaluation data should be fed back to the genebank which will maintain a data file.

Highly discriminating descriptors in this descriptor list are marked with stars (\star) .

The following internationally accepted norms for the scoring, coding and recording of descriptor states should be followed:

- (a) the Système International d'Unités (SI units) is used;
- (b) the units to be applied are given in square brackets following the descriptor name;
- (c) standard colour charts, e.g. Royal Horticultural Society Colour Chart, Methuen Handbook of Colour, or Munsell Color Chart for Plant Tissues, are strongly recommended for all ungraded colour characters (the precise chart used should be specified in the section where it is used);

- (d) many quantitative characters which are continuously variable are recorded on a 1-9 scale, where:
 - 1 Very low
- 6 Intermediate to high
- 2 Very low to low 7 3 Low
 - High High to very high 8
- Low to intermediate 9 4
- Very high
- 5 Intermediate

is the expression of a character. The authors of this list have sometimes described only a selection of the states, e.g. 3, 5 and 7 for such descriptors. Where this has occurred, the full range of codes is available for use by extension of the codes given or by interpolation between them, e.g. in Section 9 (Biotic stress susceptibility) 1 = very low susceptibility and 9 = very high susceptibility;

(e) when a descriptor is scored using a 1-9 scale, such as in (d), '0' would be scored when (i) the character is not expressed; (ii) a descriptor is not applicable. In the following example, '0' will be recorded if an accession does not have a central leaf lobe:

Shape of central leaf lobe

- 3 Toothed
- 5 Elliptic
- 7 Linear
- (f) absence/presence of characters is scored as in the following example:

Absence/presence of terminal leaflet

0	Absent
1 (or +)	Present

- (g) blanks are used for information not yet available;
- (h) for accessions which are not generally uniform for a descriptor (e.g. mixed collection, genetic segregation), the mean and standard deviation could be reported where the descriptor is continuous. Where the descriptor is discontinuous, several codes in the order of frequency could be recorded; or other publicized methods can be utilized, such as Rana et al. (1991) or van Hintum (1993), which clearly state a method for scoring heterogeneous accessions:
- (i) dates should be expressed numerically in the format YYYYMMDD, where
 - YYYY 4 digits to represent the year MM 2 digits to represent the month 2 digits to represent the day. DD

(1.1)

(1.6)

PASSPORT

1. Accession descriptors

★ 1.1 Accession number

This number serves as a unique identifier for accessions and is assigned when an accession is entered into the collection. Once assigned this number should never be reassigned to another accession in the collection. Even if an accession is lost, its assigned number should never be re-used. Letters should be used before the number to identify the genebank or national system (e.g. IDG indicates an accession that comes from the genebank at Bari, Italy; CGN indicates an accession from the genebank at Wageningen, The Netherlands; PI indicates an accession within the USAsystem).

1.2Donor name(1.2)Name of institution or individual responsible for donating the germplasm(1.3)1.3Donor number(1.3)

Number assigned to an accession by the donor

1.4 Other number(s) associated with the accession (1.4)

Any other identification number known to exist in other collections for this accession, e.g. USDAPlant Inventory number (not Collecting number, see descriptor **2.3**). Other numbers can be added as 1.4.3, etc.

1.4.1	Other	number	1
		_	

1.4.2 Other number 2

*	1.5	Scientif	fic name	(1.5)
		1.5.1	Genus	(1.5.1)
		1.5.2	Species	(1.5.2)
		1.5.3	Subspecies	(1.5.3)
		1.5.4	Botanical variety	(1.5.4)

1.6 Pedigree

Parentage or nomenclature, and designations assigned to breeders' material

1.7 Accession

1.7.1 Accession name

Either a registered or other formal designation given to the accession

1.7.2 Translation/Transliteration

Provide translation of the local cultivar name into English

1.7.3 Synonyms

Include here any previous identification other than the current name. Collecting number or newly assigned station name are frequently used as identifiers.

1.8 Acquisition date [YYYYMMDD](1.7)Date on which the accession entered the collection					
1.9 Appro		cession size Ite number of seeds or plants of an accession in the genebank	(1.9)		
1.10	 Type of material received Zygotic embryo Seed Plant (including seedling) Fruit/berry Shoot/bud Pollen In vitro propagates Other (specify in descriptor 1.11 Notes) 				
1.11 Any a	1.11 Notes Any additional information may be specified here				
Collecting descriptors					
2.1 Institu	2.1 Collecting institute(s)(2.2)Institute(s) and people collecting/sponsoring the sample collection				
2.2	Site	e number			

Number assigned to the physical site by the collector

2.3 Collecting number

2.

Original number assigned by the collector(s) of the sample, normally composed of the name or initials of the collector(s) followed by a number. This item is essential for identifying duplicates held in different collections. It should be unique and always accompany subsamples wherever they are sent.

(2.1)

2.4	Collecting date of original sample	[YYYYMMDD]	(2.3)
-----	------------------------------------	------------	-------

(2.7)

(2.10)

2.5 Country of collecting	(2.4)					
Name of the country in which the sample was collected. Use the three	e-letter abbreviations					
from the International Standard (ISO) Codes for the representation of names of countries, No.3166,						
4th Edition. Copies of these are available from DIN: Deutsche Institu	ut für Normung e.V.,					
D-10772 Berlin, Germany; Tel. 30-2601-2860; Fax 30-2601-1231, Tlx. 1	84 273-din-d.					
2.6 Province/State	(2.5)					
Name of the primary administrative subdivision of the country in w collected	hich the sample was					
2.7 Department/County						
Name of the secondary administrative subdivision (within a Province,	/State) of the country					
in which the sample was collected	-					
2.8 Location of collecting site	(2.6)					

Distance in kilometers and direction from the nearest town, village or map grid reference point (e.g. CURITIBA7S means 7 km south of Curitiba)

2.9 Latitude of collecting site Degrees and minutes followed by N (North) or S (South) (e.g. 1030S

Degrees and minutes followed by N (North) or S (South) (e.g. 1030S). Missing data (minutes) should be indicated with hyphen (e.g. 10—S).

2.10 Longitude of collecting site (2.8) Degrees and minutes followed by E (East) or W (West) (e.g. 07625W). Missing data (minutes) should be indicated with hyphen (e.g. 076—W).

\star 2.11 Elevation of collecting site [m asl] (2.9)

- 0 Unknown
- 1 Wild habitat
 - 1.1 Forest/woodland
 - 1.2 Shrubland
 - 1.3 Grasslands
 - 1.4 Desert/tundra
- 2 Farm
 - 2.1 Field
 - 2.2 Orchard
 - 2.3 Garden
 - 2.4 Fallow
 - 2.5 Pasture
 - 2.6 Store

- 3 Market
 - 3.1 Town
 - 3.2 Village
 - 3.3 Urban area (around city)
 - 3.4 Other exchange system
- Institute/Research organization 4
- 99 Other (specify in descriptor 2.26 Collector's notes)

2.13 Status of sample

- Unknown 0
- 1 Wild
- 2 Weedy
- 3 Traditional cultivar/Landrace
- 4 Breeder's line
- 5 Advanced cultivar
- 99 Other (specify in descriptor 2.26 Collector's notes)

2.14 Local/vernacular name

Name given by farmer to crop and cultivar/landrace/weed. State language and dialect if the ethnic group is not provided

2.15 Ethnic group

Name of the ethnic group of the farmer donating the sample or of the people living in the area of collecting

2.16 Number of plants sampled

2.17 Plant population density

Visual assessment of plants per hectare

2.18 **Cropping system**

- 1 Monoculture
- 2 Intercropped (specify crop in descriptor 2.26 Collector's notes)

2.19 **Cultural practices**

- 2.19.1 Cuttage date [YYYYMMDD]
- Grafting date [YYYYMMDD] 2.19.2
- 2.19.3 Planting date [YYYYMMDD]
- Harvest date [YYYYMMDD] 2.19.4
- 2.19.5 Irrigation

Specify amount, frequency and method of application

2.20 Associated flora

Other dominant crop/plant species, found in and around the collecting site

(2.12)

(2.11)

(2.13)

2.21 Uses of the accession

- 1 Fresh consumption
- 2 Industrial
- 3 Medicinal (vitamin)
- 99 Other (specify in descriptor **2.26 Collector's notes**)

2.22 Collecting source environment

Use descriptors 5.1.1 to 5.1.21 in section 5

2.23 Photograph

Was a photograph(s) taken of the accession or habitat at the time of collecting? If so, provide an identification number(s) in descriptor **2.26 Collector's notes**.

- 0 No
- 1 Yes

2.24 Herbarium specimen

Was a herbarium specimen collected? If so, provide an identification number and indicate in which place (herbarium) the grapevine specimen was deposited, in descriptor **2.26 Collector's notes**.

- 0 No
- 1 Yes

2.25 Prevailing stresses

Information on associated biotic and abiotic stresses and the accession's reaction. Indicate stresses in descriptor **2.26 Collector's notes.**

2.26 Collector's notes

Additional information recorded by the collector or any specific information on any state in any of the above descriptors

(2.16)

(2.14)

GENEBANK MANAGEMENT

3. Plant management descriptors

3.1 Accession number

3.2 Field conservation

- 3.2.1 Field location
- 3.2.2 Planting date [YYYYMMDD]
- 3.2.3 Field duplicates

For each duplicate indicate field location, planting date and root system

- 3.2.3.1 Field location
- 3.2.3.2 Planting date [YYYYMMDD]

3.3 *In vitro* conservation

3.3.1 Type of explant

- 1 Apical or axillary bud
- 2 Nodal cutting
- 3 Zygotic embryo
- 4 Seed
- 5 Leaf
- 99 Other (specify in descriptor 3.5 Notes)

3.3.2 Introduction date [YYYYMMDD]

3.3.3 Type of subcultured material

- 1 Apical or axillary shoot
- 2 Callus
- 3 Cell suspension
- 99 Other (specify in descriptor **3.5 Notes**)

3.3.4 Regeneration process

- 1 Organogenesis
- 2 Somatic embryogenesis
- 99 Other (specify in descriptor **3.5 Notes**)

3.3.5 Number of plants at the establishment

(Number of replicates)

- 3.3.6 Last subculture date [YYYYMMDD]
- 3.3.7 Medium used at the last subculture
- 3.3.8 Number of plants at the last subculture
- 3.3.9 Location after the last subculture

(Passport 1.1)

3.4 Cryopreservation

- 3.4.1 Type of material for cryopreservation
 - 1 Seed
 - 2 Zygotic embryo
 - 3 Apex or axillary bud
 - 4 Somatic embryo
 - 5 Callus
 - 6 Cell suspension
 - 99 Other (specify in descriptor **3.5 Notes**)
- 3.4.2 Introduction date in liquid nitrogen [YYYYMMDD]
- 3.4.3 Number of samples introduced in liquid nitrogen
- 3.4.4 End of storage period [YYYYMMDD]
- 3.4.5 Number of samples taken from liquid nitrogen
- 3.4.6 Type of subcultured material for recovery

(After liquid nitrogen)

- 1 Seed
- 2 Zygotic embryo
- 3 Apex or axillary bud
- 4 Somatic embryo
- 5 Callus
- 6 Cell suspension
- 99 Other (specify in descriptor **3.5 Notes**)

3.4.7 Regeneration process

- 1 Organogenesis
- 2 Somatic embryogenesis
- 99 Other (specify in descriptor **3.5 Notes**)
- 3.4.8 Number of recovered samples
- 3.4.9 Location after the last subculture

3.5 Notes

Any additional information may be specified here

ENVIRONMENT AND SITE

4.	Characterization and/or evaluation site descriptors					
	4.1	Со	Intry of characterization and/or evaluation	(3.1, 5.1)		
	(See in	struc	tions in descriptor 2.5 Country of collecting)			
	4.2	Site	e (research institute)	(3.2, 5.2)		
		4.2.	1 Latitude			
Degrees and minutes followed by N (North) or S (South) (e.g. (minutes) should be indicated with hyphen (e.g. 10—S).				.030S). Missing data		
		4.2.	2 Longitude			
		Deg	rees and minutes followed by E (East) or W (West) (e.g. 076	25 W). Missing data		
		(mi	nutes) should be indicated with hyphen (e.g. 076—W).			
		4.2.	3 Elevation [m asl]			
		4.2.	4 Name of farm or institute			
	4.3	Eva	luator's name and address	(3.3, 5.3)		
	4.4	Sowing date [YYYYMMDD]				
4.5 Planting date [YYYYMMDD]			nting date [YYYYMMDD]			
	4.6	Modality of sowing				
		1	Greenhouse			
		2	Open air			
		3	Heated bed			
		4	Field			
		99	Other (specify in descriptor 4.17 Notes)			
	4.7	Transplanting date [YYYYMMDD]				
	4.8	Harvest date [YYYYMMDD]				
	4.9	Eva	luation environment			
	Enviro	onme	nt in which characterization/evaluation was carried out			
		1	Field			
		2	Screenhouse			
		3	Glasshouse			
		4	Laboratory			

99 Other (specify in descriptor 4.17 Notes)

4.10 Seed germination [%]

Percentage of seeds germinated

4.10.1 Days to germination [d]

Specify number of days from sowing after which germination is measured

4.11 Field establishment [%]

Percentage of plants established

4.11.1 Days to establishment [d]

Specify number of days from sowing/planting after which establishment is measured

4.12 Sowing/transplanting site in the field

Give block, strip and/or row/plot numbers as applicable, plants per plot, replication

4.13 Field spacing

- 4.13.1 Distance between plants in a row [m]
- 4.13.2 Distance between rows [m]

4.14 Environmental characteristics of site

Use descriptors **5.1.1 to 5.1.21** in section 5

4.15 Fertilizer

Specify types, doses, frequency of each and method of application

4.16 Plant protection

Specify pesticides used, doses, frequency of each and method of application

4.17 Notes

Any other site-specific information

5. Collecting and/or characterization/evaluation site environment descriptors

5.1 Site environment

★

★

5.1.1 Topography

This refers to the profile in elevation of the land surface on a broad scale. The reference is FAO (1990)

1	Flat	0 - 0.5%
2	Almost flat	0.6 - 2.9%
3	Gently undulating	3 - 5.9%
4	Undulating	6 - 10.9%
5	Rolling	11 - 15.9%
6	Hilly	16 - 30%
7	Steeply dissected	>30%, moderate elevation range
8	Mountainous	>30%, great elevation range (>300 m)
99	Other	(specify in appropriate section's Notes)

5.1.2 Higher level landform (general physiographic features)

The landform refers to the shape of the land surface in the area in which the site is located (adapted from FAO 1990)

1	Plain	,	5	Upland
2	Basin		6	Hill
3	Valley		7	Mountain

4 Plateau

5.1.3 Land element and position

Description of the geomorphology of the immediate surroundings of the site (adapted from FAO 1990). (See Fig. 1)

- 1 Plain level
- 2 Escarpment
- 3 Interfluve
- 4 Valley
- 5 Valley floor
- 6 Channel
- 7 Levee
- 8 Terrace
- 9 Floodplain
- 10 Lagoon
- 11 Pan
- 12 Caldera
- 13 Open depression
- 14 Closed depression
- 15 Dune
- 16 Longitudinal dune

- 17 Interdunal depression
- 18 Mangrove
- 19 Upper slope
- 20 Midslope
- 21 Lower slope
- 22 Ridge
- 23 Beach
- 24 Beachridge
- 25 Rounded summit
- 26 Summit
- 27 Coral atoll
- 28 Drainage line (bottom position in flat or almost-flat terrain)
- 29 Coral reef
- 99 Other (specify in appropriate section's Notes)

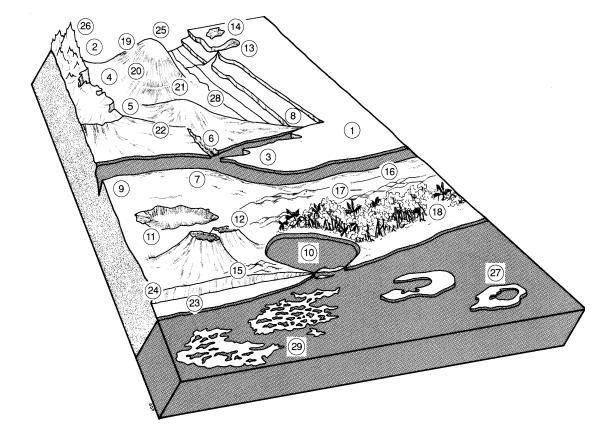


Fig. 1. Land element and position

5.1.4 Slope [°] Estimated slope of the site

★

5.1.5 Slope aspect The direction that the slope on which the accession was collected faces. Describe the direction with symbols N, S, E, W (e.g. a slope that faces a southwestern direction has an aspect of SW)

5.1.6 Crop agriculture

(From FAO 1990)

- 1 Annual field cropping
- 2 Perennial field cropping

.1.7	Overall vegetation surrounding and at the site		
Adapte	d from	FAO 1990)	
	1	Grassland	(Grasses, subordinate forbs, no woody species)
	2	Forbland	(Herbaceous plants predominant)
	3	Forest	(Continuous tree layer, crowns overlapping, large number of tree and shrub species in distinct layers)
	4	Woodland	(Continuous tree layer, crowns usually not touching, understorey may be present)
	5	Shrubland	(Continuous layer of shrubs, crowns touching)
	6	Savanna	(Grasses with a discontinuous layer of trees or shrubs)

1 - 12 •• 5.1.7 (A

5.1.8 Soil parent material

Other

(Adapted from FAO 1990)

99

Two lists of examples of parent material and rock are given below. The reliability of the geological information and the knowledge of the local lithology will determine whether a general or a specific definition of the parent material can be given. Saprolite is used if the in situweathered material is thoroughly decomposed, clay-rich but still showing rock structure. Alluvial deposits and colluvium derived from a single rock type may be further specified by that rock type.

5.1.8.1 **Unconsolidated material**

Aeolian deposits (unspecified)10 1

(specify in appropriate section's Notes)

- 2 Aeolian sand
- 3 Littoral deposits
- 4 Lagoonal deposits
- 5 Marine deposits
- 6 Lacustrine deposits
- 7 Fluvial deposits
- 8 Alluvial deposits
- 9 Unconsolidated (unspecified) 99

- Volcanic ash
 - 11 Loess
 - 12 Pyroclastic deposits
 - **Glacial deposits** 13
 - 14 Organic deposits
 - 15 **Colluvial deposits**
 - 16 In situ weathered
 - 17 Saprolite
 - Other (specify in appropriate section's Notes)

5.1.8.2 Rock type

(Adapted from FAO 1990)

- 1 Acid igneous/
- metamorphic rock
- 2 Granite
- 3 Gneiss
- 4 Granite/gneiss
- 5 Quartzite
- 6 Schist
- 7 Andesite
- 8 Diorite
- 9 Basic igneous/ metamorphic rock
- 10 Ultra basic rock
- 11 Gabbro
- 12 Basalt
- 13 Dolerite
- 14 Volcanic rock
- 15 Sedimentary rock

- 16 Limestone
- 17 Dolomite
- 18 Sandstone
- 19 Quartzitic sandstone
- 20 Shale
- 21 Marl
- 22 Travertine
- 23 Conglomerate
- 24 Siltstone
- 25 Tuff
- 26 Pyroclastic rock
- 27 Evaporite
- 28 Gypsum rock
- 99 Other (specify in appropriate section's Notes)
- 0 Not known

5.1.9 Stoniness/rockiness/hardpan/cementation

- 1 Tillage unaffected
- 2 Tillage affected
- 3 Tillage difficult
- 4 Tillage impossible
- 5 Essentially paved

★ 5.1.10 Soil drainage

(Adapted from FAO 1990)

- 3 Poorly drained
- 5 Moderately drained
- 7 Well drained
- ★ 5.1.11 Soil salinity
 - 1 <160 ppm dissolved salts
 - 2 160 240 ppm
 - 3 241 480 ppm
 - 4 >480 ppm

^

5.1.12 Soil depth to groundwater table

(Adapted from FAO 1990)

The depth to the groundwater table, if present, as well as an estimate of the approximate annual fluctuation, should be given. The maximum rise of the groundwater table can be inferred approximately from changes in profile colour in many, but not all, soils.

- 1 0 25 cm
- 2 25.1 50 cm
- 3 50.1 100 cm
- 4 100.1 150 cm
- 5 >150 cm

5.1.13 Soil matrix colour

(Adapted from FAO 1990)

The colour of the soil matrix material in the root zone around the accession is recorded in the moist condition (or both dry and moist condition, if possible) using the notation for hue, value and chroma as given in the Munsell Soil Color Charts (Munsell 1975). If there is no dominant soil matrix colour, the horizon is described as mottled and two or more colours are given and should be registered under uniform conditions. Early morning and late evening readings are not accurate. Provide depth of measurement (cm). If colour chart is not available, the following states may be used:

- 1 White
- 2 Red
- 3 Reddish
- 4 Yellowish red
- 5 Brown
- 6 Brownish
- 7 Reddish brown
- 8 Yellowish brown
- 9 Yellow
- 10 Reddish yellow
- 11 Greenish, green
- 12 Grey
- 13 Greyish
- 14 Blue
- 15 Bluish-black
- 16 Black

★ 5.1.14 Soil pH

Actual value of the soil within the following root depths around the accession

- 5.1.14.1 pH at 10-15 cm
- 5.1.14.2 pH at 16-30 cm
- 5.1.14.3 pH at 31-60 cm
- 5.1.14.4 pH at 61-90 cm
- ★ 5.1.15 Soil erosion
 - 3 Low
 - 5 Intermediate
 - 7 High

5.1.16 Rock fragments

(Adapted from FAO 1990)

Large rock and mineral fragments (>2 mm) are described according to abundance

- 1 0 2%
 - 2 2.1 5%
 - 3 5.1 15%
- 4 15.1 40%
- 5 40.1 80%
- 6 >80%

 \star

5.1.17 Soil texture classes

(Adapted from FAO 1990)

For convenience in determining the texture classes of the following list, particle size classes are given for each of the fine earth fractions below. (See Fig. 2)

- 1 Clay
- 2 Loam
- 3 Clay loam
- 4 Silt
- 5 Silty clay
- 6 Silty clay loam
- 7 Silt loam
- 8 Sandy clay
- 9 Sandy clay loam
- 10 Sandy loam
- 11 Fine sandy loam

- 12 Coarse sandy loam
- 13 Loamy sand
- 14 Loamy very fine sand
- 15 Loamy fine sand
- 16 Loamy coarse sand
- 17 Very fine sand
- 18 Fine sand
- 19 Medium sand
- 20 Coarse sand
- 21 Sand, unsorted
- 22 Sand, unspecified

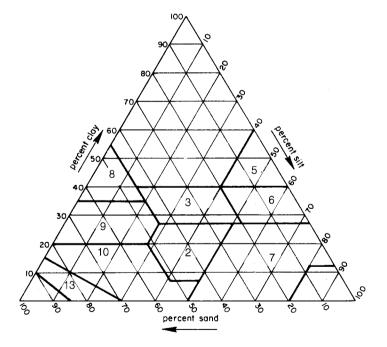


Fig. 2. Soil texture classes

5.1.17.1 Soil particle size classes

(Adapted from FAO 1990)

1	Clay	< 2 µm
2	Fine silt	2 - 20 µm
3	Coarse silt	21 - 63 µm
4	Very fine sand	64 - 125 μm
5	Fine sand	126 - 200 μm
6	Medium sand	201 - 630 µm
7	Coarse sand	631 - 1250 μm
8	Very coarse sand	1251 - 2000 μm

★ 5.1.18 Soil taxonomic classification

As detailed a classification as possible should be given. This may be taken from a soil survey map. State class (e.g. Alfisols, Spodosols, Vertisols, etc.).

- ★ 5.1.19 Water availability
 - 1 Rain-fed
 - 2 Irrigated
 - 3 Flooded
 - 4 River banks
 - 5 Sea coast
 - 99 Other (specify in appropriate section's Notes)

5.1.20 Soil fertility

General assessment of the soil fertility based on existing vegetation

- 3 Low
- 5 Moderate
- 7 High

5.1.21 Climate of the site

Should be assessed as close to the site as possible

5.1.21.1 Temperature [°C]

Provide either the monthly (mean, maximum, minimum) or the seasonal (mean, maximum, minimum)

- 5.1.21.2 Rainfall [mm]
 - Annual average (state number of recorded years)
 - 5.1.21.3 Wind [km/s]

Annual average (state number of years recorded)

5.1.21.3.1 Frequency of typhoons or hurricane force winds

- 3 Low
- 5 Intermediate
- 7 High

*

★

	5.1.21.3.2	Date of most recent typhoons or hurricane force winds [YYYYMMDD]
	5.1.21.3.3	Annual maximum wind velocity [km/s]
5.1.21.4	Frost	
	5.1.21.4.1	Date of most recent frost [YYYYMMDD]
	5.1.21.4.2	Minimum temperature [°C]
	Specify seas	sonal average and minimum survival temperature
	5.1.21.4.3	Duration of temperature below 0°C [d]
5.1.21.5	Relative hu	midity
	5.1.21.5.1	Relative humidity diurnal range [%]
	5.1.21.5.2	Relative humidity seasonal range [%]
5.1.21.6	Light 3 Shady 7 Sunny	
	<i>i</i> sunny	

5.1.21.7 Daylength [h]

Provide either the monthly (mean, maximum, minimum) or the seasonal (mean, maximum, minimum)

CHARACTERIZATION

6. Plant descriptors

The code numbers of OIV [O-] and UPOV [U-] of the corresponding characteristic are indicated beside the descriptor name between brackets []. These codes belong to the following lists: Proposition définitive de modification de la fiche O.I.V. (Paris, le 14 avril 1997) and UPOV Revised Test Guidelines for Grapevine TG/50/6 (proj.), respectively.

For each descriptor, the optimum development stage for the assessment of trait, according to the BBCH extended scale, is indicated between brackets and in **boldface** below the IPGRI descriptor number. The OIV [O:] and UPOV [U:] descriptor states are indicated between brackets beside each descriptor state when different from IPGRI.

All observations should be made on 10 plants or parts of plants. Observations on the shoot should be made in the middle third of the shoot. Observations on mature leaves should be made on leaves on the middle third of the shoot just above the raceme.

For the example varieties – other than rootstocks – after the name of the variety, the colour of the berry is indicated, following the standardized code used by the European Union for the European classification of vine varieties: B = white; G = grey; N = black; Rg = red; Rs = rose.

Example varieties

	6.1	Vegetati	ve		
\star		6.1.1	Young shoot: form of tip [O-001, U-3]		(4.1.1)
		[53-69]	See Fig. 3		
			1 Closed [O:3]	Vitis riparia	
			2 Slightly open	1	
			3 Half-open [C	D:5] Kober 5BB	
			4 Wide open		

5 Fully open [O:7]

Vitis vinifera, Vitis berlandieri

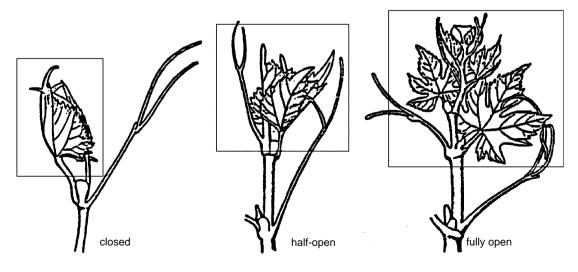


Fig. 3. Young shoot: form of tip

*	6.1.2 [53-69]	Yo	oung shoot: anthocyanin	colouration of tip [O-003, U-4]	(4.1.2)
		0	Absent [O:1/U:1]		
		1	Very weak	Meunier – N	
		3	Weak	Riesling – B	
		5	Medium	Müller-Thurgau – B	
		7	Strong	Bacchus, Cabernet Sauvignon – N	
		9	Very strong	Vitis aestivalis	
*	6.1.3 [53-69]	Young shoot: density of prostrate hairs on tip [O-004, U-5] (4.1.3)			
		0	Absent [O:1/U:1]	3309 Couderc	
		1	Very sparse	Dattier de Beyrouth – B	
		3	Sparse	Chasselas blanc – B	
		5	Medium	Pinot noir – N	
		7	Dense	Gewürztraminer – Rs	
		9	Very dense	Meunier – N	
	6.1.4	Yo	oung shoot: density of er	ect hairs on tip [O-005, U-6]	(6.1.2)
	[53-69]	Oı	nly varieties not for fruit	production	
		0	Absent [O:1/U:1]	Rupestris du Lot	
		1	Very sparse		
		3	Sparse	3309 Couderc	
		5	Medium	3306 Couderc	
		7	Dense	Vitis riparia	
		9	Very dense	Vitis cinerea	
	6.1.5	Sh	noot: attitude (habit) [O-	006, U-10]	(6.1.3)
	[60-69]	Be	fore tying. See Fig. 4		
		1	Erect	Mourvèdre – N	
		3	Semi-erect	Muskat Ottonel – B, Sauvignon – B	5
		5	Horizontal	Pinot noir – N	
		7	Semi-drooping	Aramon – N	
		9	Drooping	3309 Couderc	

(6.1.5)

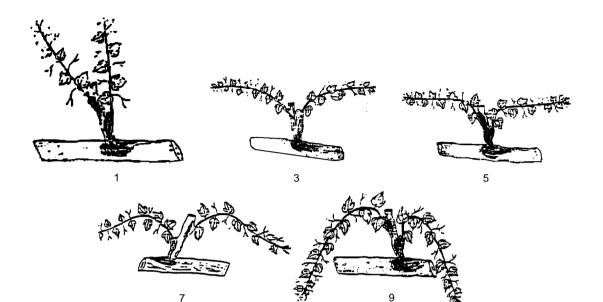


Fig. 4. Shoot attitude

6.1.6 Shoot: colour of dorsal side of internode [O-007, U-11] (6.1.4)

[60-69] (Well illuminated). See Fig. 5

1

- Completely green Sauvignon B
- 2 Green and red striped Carignan N
- 3 Completely red Riesling B

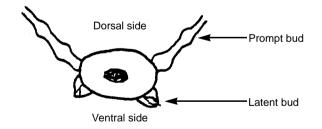


Fig. 5. Shoot: dorsal/ventral side

6.1.7

Shoot: colour of ventral side of internode [O-008, U-12] (Without direct sunlight). See Fig. 5

[60-69]

- 1 Completely green Sauvignon B
- 2 Green and red striped Carignan N
- 3 Completely red Mourvèdre N

6.1.8 [60-69]	Shoot: colour of dorsal side of node [O-009, U-13] (Well illuminated)		
[]	1 Completely green	Sauvignon – B	
	2 Green and red striped		
	3 Completely red	Riesling – B	
6.1.9 [60-69]	Shoot: colour of ventral s (Without direct sunlight)	ide of node [O-010, U-14]	(6.1.7)
	1 Completely green	Sauvignon – B	
	2 Green and red striped	Palomino – B	
	3 Completely red	Madeleine angevine – B, 420 A	
6.1.10 [60-69]	Shoot: density of erect ha	irs on node [O-011, U-15]	(4.1.4)
	0 Absent [O:1/U:1]	Vitis vinifera	
	1 Very sparse	3309 Couderc	
	3 Sparse	161-49 Couderc	
	5 Medium	3306 Couderc	
	7 Dense	Riparia Scribner	
	9 Very dense	Kober 5BB, 125 AA	
6.1.11 [60-69]	Shoot: erect hairs on inter	node [O-012]	(6.1.8)
	0 Absent [O:1]	Vitis vinifera	
	1 Present [O:9]	Kober 5BB, 125 AA, Fercal	
6.1.12 [60-69]	Shoot: density of prostrat	e hairs on node [O-13]	(6.1.9)
[00-03]	0 Absent [O:1]	Vitis rupestris	
	1 Very sparse	Pinot noir – N	
	5 Medium	Clairette – B	
	9 Very dense	Vitis candicans	
6.1.13 [60-69]	Shoot: density of prostrat	te hairs on internode [O-014]	(6.1.10)
	0 Absent [O:1]	Vitis rupestris	
	1 Very sparse	Pinot noir – N	
	5 Medium	Clairette – B	
	9 Very dense	Vitis candicans	
6.1.14 [60-73]	Shoot: number of consect	utive tendrils [O-016, U-16]	(4.1.5)
_	1 Up to two	Vitis vinifera	
	2 Three or more	Vitis labrusca, Vitis coignetiae	

6.1.15 [60-73]	Sł	noot: length of tendril [(D-017, U-17]	(6.1.12)
	1	Very short (<11 cm)	Rupestris du Lot	
	3	Short (14-16 cm)	Aramon noir – N	
	5	Medium (19-21 cm)	Pinot noir – N	
	7	Long (24-26 cm)	Chasselas blanc – B	
	9	Very long (>30 cm)	Emperor	
6.1.16	Yo	oung leaf: colour of upp	er surface [O-051, U-7]	(6.1.13)
[53-69]	Re	ecorded on the first 4 dis	tal unfolded leaves. See Fig. 6	
	1	Green	Sylvaner – B	
	2	Green with bronze spo	ts Aramon noir – N	
	3	Yellow	Furmint – B, Carignan – N	
	4	Yellow with bronze spe	otsPalomino – B	
	5	Copper yellow	101-14 Millardet de Grasset	
	6	Copper	3309 Couderc, Muscat à petits gra	ains – B
	7	Reddish	Chasselas blanc – B	
	99	Other (specify in descr	iptor 6.3 Notes)	

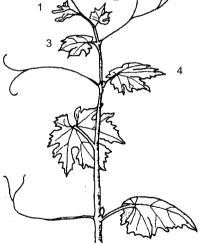


Fig. 6. Young leaf: 4 distal leaves

6.1.17 Young leaf: density of prostrate hairs between veins [O-053, U-8] (6.1.15) [53-69] Recorded on the lower surface of the 4th distal unfolded leaf

Cinsaut - N

- 0 Absent [O:1/U:1] Rupestris du Lot
 - 1 Very sparse Chasselas - B
 - 3 Sparse
 - 5 Medium Carignan - N Clairette - B
 - 7 Dense

★

9 Very dense Vitis labrusca

★

 \star

6.1.18	Young leaf: density of ere	ct hairs between veins [O-054, U-9] (6.1.16)
[53-69]	Recorded on the lower su	rface of the 4th distal unfolded leaf
	0 Absent [O:1/U:1]	Rupestris du Lot
	1 Very sparse	140 Ruggeri
	3 Sparse	Chasselas blanc – B
	5 Medium	3306 Couderc
	7 Dense	Riparia Scribner
	9 Very dense	Vitis cinerea
6.1.19		strate hairs on main veins [O-055] (6.1.17)
[53-69]	Recorded on the lower su	
	0 Absent [O:1]	Rupestris du Lot
	1 Very sparse	140 Ruggeri
	3 Sparse	Carignan – N
	5 Medium	Cabernet Sauvignon – N, Sauvignon – B
	7 Dense	Meunier – N
	9 Very dense	
6.1.20	Young leaf: density of ere	ect hairs on main veins [O-056] (6.1.18)
[53-69]		rface of the 4th distal leaf
[00 00]	0 Absent [O:1]	Rupestris du Lot
	1 Very sparse	140 Ruggeri
	3 Sparse	3309 Couderc
	5 Medium	Cinsaut – N, Riesling – B
	7 Dense	Riparia Scribner
	9 Very dense	Vitis cinerea
6.1.21	Mature leaf: size of blade	
[75-81]	of shoot	es above the cluster within the medium third
	1 Very small	Vitis rupestris
	3 Small	Gamay – N, Traminer – Rs
	5 Medium	Cabernet Sauvignon – N
	7 Large	Carignan – N
	9 Very large	Vitis coignetiae
6.1.22	Mature leaf: shape of bla	de [O-067, U-20] (6.1.20)
[75-81]	See Fig. 7	
	1 Cordate	Vitis cordifolia
	2 Wedge-shaped	Vitis riparia 'Gloire de Montpellier'
	3 Pentagonal	Chasselas blanc – B
	4 Circular	Clairette – B
	5 Reniform	Rupestris du Lot
	99 Other (specify in desc	riptor 6.3 Notes)

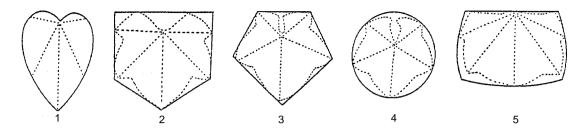


Fig. 7. Mature leaf: shape of blade

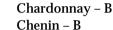
 \star

6.1.23 [75-81]

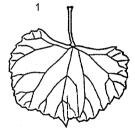
- Mature leaf: number of lobes [O-068, U-21](4.1.7)A lobe is that part of the leaf which lies between two leaf sinuses. A leafsinus results from a clear interruption of teeth on the leaf margin. SeeFig. 8
 - 1 Entire leaf (none)
 - Three
 - 3 Five

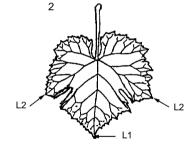
2

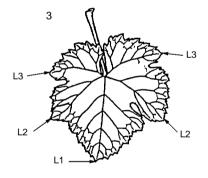
- 4 Seven
- 5 More than seven



- Chasselas blanc B
- Cabernet Sauvignon N
- Hebron B







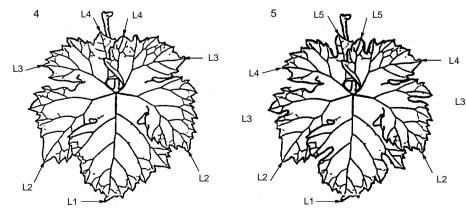


Fig. 8. Mature leaf: number of lobes (L)

★

6.1.24		ature leaf: anthocyanir	1 colouration of main veins on	(6.1.22)
[75-81]	-		e the cluster at the medium third of	choot
[/J-01]	0	Absent [O:1/U:1]	Grenache noir – N	SHOOL
	1		Semillon – B	
	1 3	Very weak Weak	Muscat d'Alexandrie – B	
	5		Primitivo – N	
	7	0	Chenin – B	
	9	Very strong		
6.1.25	Ma	ature leaf: profile [O-0]	74. U-22]	(6.1.26)
[75-81]			le of the leaf blade. See Fig. 9	(0121/20)
[]	1	Flat	Cabernet Sauvignon – N	
	2	V-shaped	Rupestris du Lot	
	3	•	Ugni blanc – B	
	4	Revolute	Alicante-Bouschet – N	
	5	Undulate	Grenache – N	
	3	Undulate	Grenache – IV	
		//		
		NT VA	. 1	
	£	Var Var Va	<u> </u>	
V3	-2		2	
	-		•	
	F		3	
	¥	EL A FRANK	·	
V2		VZ V2	4	
		V2	() 4	
		V1	5	

Fig. 9. Mature leaf: profile (V_1 = main vein, V_2 and V_3 = lateral veins)

6.1.26 Mature leaf: blistering of blade upper surface [O-075, U-23] (6.1.27) [75-81]
0 Absent [O:1/U:1] Rupestris du Lot
1 Very weak Grenache – N
3 Weak Chasselas blanc – B
5 Medium Semillon – B

- 7 Strong
- 9 Very strong

Semillon – B Ugni blanc – B Vitis amurensis

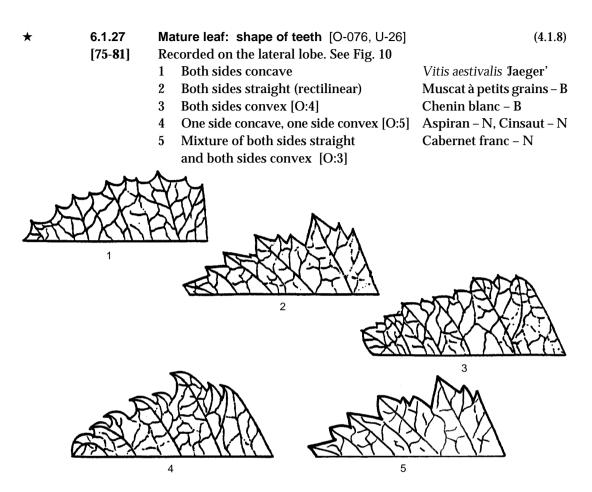
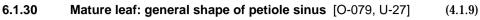


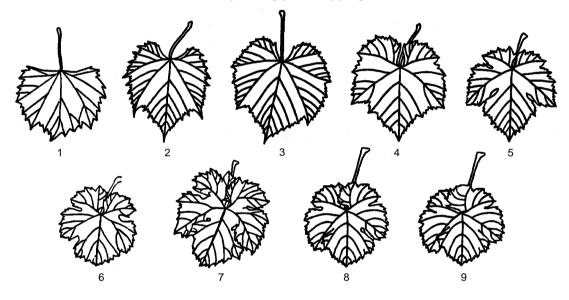
Fig. 10. Mature leaf: shape of teeth

*	6.1.28 [75-81]	Mature leaf: length o	of teeth [O-077, U-24]	(6.1.28)
		1 Very short	Cot – N	
		3 Short	Pinot noir – N	
		5 Medium	Merlot – N	
		7 Long	Carignan – N	
		9 Very long		
*	6.1.29 [75-81]	Mature leaf: ratio ler	ngth/width of teeth [O-078, U-25]	(6.1.29)
		1 Very small	Vitis aestivalis	
		1 Very small 3 Small	Vitis aestivalis Marsanne – B	
		U		
		3 Small	Marsanne – B	

★



- [75-81] (Degree of the opening of the petiole sinus). See Fig. 11
 - 1 Very wide open
 - 2 Wide open
 - 3 Half open [O:2]
 - 4 Slightly open [O:3]
 - 5 Closed [O:4]
 - 6 Lobes slightly overlapping [O:4]
 - 7 Lobes half overlapping [O:5]
 - 8 Lobes strongly overlapping [O:6]
 - 9 Lobes very strongly overlapping
- Rupestris du Lot Vitis riparia 'Gloire de Montpellier' Aramon noir – N Sauvignon – B Chasselas blanc – B Aubun – N
- Riesling B
- Clairette B





 6.1.31
 Mature leaf: tooth at petiole sinus [O-081.1]
 (6.1.31)

 [75-81]
 See Fig. 12
 0
 Absent [O:1]
 Chasselas blanc - B


 1
 Present [O:2]
 Bombino - B
 Image: See Fig. 12
 Image: See Fig. 12

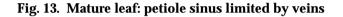
 0
 Absent [O:1]
 Chasselas blanc - B
 Image: See Fig. 12
 Imag

Fig. 12. Mature leaf: tooth at petiole sinus

6.1.32 Mature leaf: petiole sinus limited by veins [O-081.2, U-29] (6.1.31)

- [75-81] See Fig. 13
 - Absent [O:1/U:1] 0 1 Present [O:3/U:9]
- Chasselas blanc B Chardonnay - B





- 6.1.33 Mature leaf: shape of upper lateral sinus [O-082, U-31] (6.1.32)
- [75-81] (Degree of the opening of the upper lateral sinus). Asinus results from a clear interruption of teeth on the leaf margin. The upper lateral sinus is situated between the middle vein and next lateral main vein. See Fig. 14
 - Open [O:2] 1

2

4

Closed [O:3]

- Auxerrois B
- 3 Lobes slightly overlapping [O:4] Lobes strongly overlapping

Cabernet Sauvignon - N Clairette - B

Chasselas blanc – B

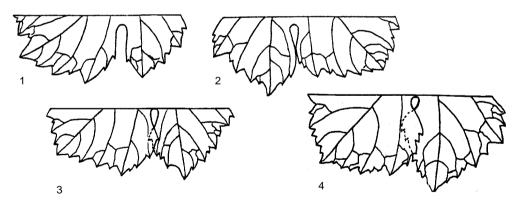


Fig. 14. Mature leaf: shape of upper lateral sinus

6.1.34 Mature leaf: depth of upper lateral sinus [O-605, U-30] [75-81]

- 1 Very shallow Melon – B
- 3 Shallow Gamay - N
 - 5 Medium Merlot - N Chasan - B
 - 7 Deep
 - 9 Very deep Chasselas Cioutat - B

*	6.1.35	Mature leaf: density of prostrate hairs			0)	
			tween veins [O-084, U-3	-		
	[75-81]	Re	corded on the lower side			
		0	Absent [O:1/U:1]	Rupestris du Lot		
		1	Very sparse	Grenache – N		
		3	Sparse	Carignan – N, Müller-Thurgau – B		
		5	Medium	Mourvèdre – N		
		7	Dense	Clairette – B		
		9	Very dense	Vitis labrusca		
*	6.1.36	Ма	ature leaf: density of ere	ct hairs between veins [O-085, U-34] (4.1.11	1)	
	[75-81]	Re	corded on the lower side	e of blade		
		0	Absent [O:1/U:1]	Rupestris du Lot		
		1	Very sparse	Grenache – N		
		3	Sparse	Perle de Csaba – B		
		5	Medium	306 Couderc		
		7	Dense	Aris – B		
		9	Very dense	Vitis cinerea		
*	6.1.37	Ма	ature leaf: density of pro	ostrate hairs (6.1.34	4)	
		on main veins [O-086, U-35]				
[75-81]		Recorded on the lower side of blade				
		0	Absent [O:1/U:1]	Rupestris du Lot		
		1	Very sparse	Grenache – N		
		3	Sparse	Carignan – N		
		5	Medium	Mourvèdre – N		
		7	Dense	Meunier – N		
		9	Very dense			
*	6.1.38	Ма	ature leaf: density of ere	ct hairs on main veins [O-087, U-36) (6.1.3	5)	
	[75-81]	Re	corded on the lower side	e of blade		
		0	Absent [O:1/U:1]	Rupestris du Lot		
		1	Very sparse	Grenache – N		
		3	Sparse	Perle de Csaba – B		
		5	Medium	Muscat Ottonel – B		
		7	Dense	Kober 125 AA		
		9	Very dense	Vitis cinerea		
	6.1.39	Ма	ature leaf: density of pro	strate hairs on main veins [O-088] (6.1.36	6)	
	[60-79]	Re	corded on the upper sur	face of the blade		
		0	Absent [O:1]	Grenache – N		
		1	Present [O:9]	Meunier – N		

6.1.40	Mature leaf: length of petiole compared to middle vein [O-093, U-37]				
[75-81]		, 1			
	1 Much shorter				
	2 Slightly shorter	Vitis riparia 'Gloire de Montpellier'			
	3 Equal	Grenache noir – N			
	4 Slightly longer	Cardinal – Rg			
	5 Much longer				
6.1.41	Woody shoot: surfac	e [O-102, U-54] (6.1.43)			
[91-99]	See Fig. 15				
	1 Smooth	Vitis riparia 'Gloire de Montpellier'			
	2 Edged (angular)	Vitis rubra			
	3 Striate [O:3]	Chasselas blanc – B			
	4 Ribbed [O:2]	Vitis berlandieri			

Fig. 15. Woody shoot: surface

6.1.42 Woody shoot: main colour	r [O-103, U-52]	(6.1.44)
---------------------------------	-----------------	----------

[91-00]

- Yellow 1
- 2 Yellowish brown
- Dark brown 3
- Müller-Thurgau B

Grenache noir - N

- **Reddish brown**
- 5 Violet

4

Chasselas blanc - B 3309 Couderc Vitis aestivalis 'Jaeger'

6.2 Inflorescence and fruit

★

★

6.2.1

- Inflorescence: sex of flower [O-151, U-18] (4.2.1)[61-68] See Fig. 16 1 Only male Rupestris du Lot 2 Predominantly male 3309 Couderc
 - Male and female fully developed 3
 - 4 Female with straight stamens
 - 5 Female with reflexed stamens

Chasselas blanc - B Sori

Bicane – B



[89]

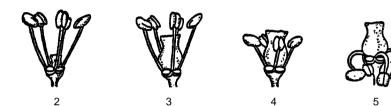


Fig. 16. Inflorescence: sex of flower

6.2.2 Bunch: size [U-39]

(Without peduncle). See Fig. 17

- 1 Very small
- 3 Small
- Medium 5
- 7 Large
- 9 Very large

- Chasselas blanc B Müller-Thurgau

Kober 5BB

Pinot noir - N

Ugni blanc - B, Nehelescol - B

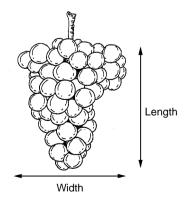
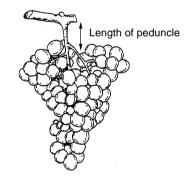


Fig. 17. Bunch: size

(6.2.5)

*	6.2.3 [89]	Bunch: density [O-20	04, U-40]		(6.2.6)
		1 Very loose (berries	in grouped		
		formation, many v	visible pedicels)	Vitis amurensis	
		3 Loose (single berri	es with		
		some visible pedic	els)	Cardinal – Rg	
		5 Medium (densely	distributed	-	
		berries, pedicels n	ot visible)	Chasselas blanc – B	
		7 Dense (berries not	readily movable)	Pinot noir – N	
		9 Very dense (berrie	s pressed		
		out of shape)		Sylvaner – B	
*	6.2.4	Bunch: length of ped	uncle [O-206, U-41	1]	(4.2.3)
	[89]	Measured in centimete	ers from insertion to	o first ramification. See	Fig. 18
		1 Very short	Mourvèdre -	- N	U
		3 Short	Chasselas bla	anc – B	
		5 Medium	Marsanne – I	В	
		7 Long	Alphonse La	vallée – N	

Very long Vitis cinerea





★

6.2.5 [89] 9

Berry: size [O-221, U-42]

(4.2.4)

1Very smallCorinthe noir - N3SmallRiesling - B5MediumPortuguieser - N7LargeMuscat d'Alexandrie - B9Very largeAlphonse Lavallée - N

 \star

 \star

 \star

6.2.6 [89]	Berry shape [O-223, U-43] See Fig. 19 1 Oblong [O:7] 1 Oblong [O:7] 2 2 Narrow elliptic [O:3] 3 3 Elliptic [O:3] 4 4 Round [O:2] 5 5 Oblate [O:1] 6 6 Ovate [O:4] 7 7 Obtuse-ovate [O:5] 8 8 Obovate [O:6] 9 9 Arched 10	Kalili – B Olivette noir – N Müller Thurgau – B Chasselas blanc – B Bicane – B Ahmeur bou Ahmeur – Rg Muscat d'Alexandrie – B Santa Paula – B	(4.2.5)
6		٩	
	Fig. 19. Berry:	shape	
6.2.7 [89]	Berry: presence of seeds	[O-241, U-53]	(4.3.1)
	 Seedless (absent) Rudimentary Well developed 	Corinthe noir – N Sultana – B Riesling – B	
6.2.8 [89]	1 Green-yellow 2 Rose 3 Red 4 Red-grey	on berries which are exposed directl Chasselas blanc – B Chasselas rosé – Rs Molinera gorda – Rg Pinot gris – G	(4.2.6) y to sun
	5 Dark red-violet	Cardinal – Ro	

- 5Dark red-violetCardinal Rg6Blue-blackPinot noir N
- 99 Other (specify in descriptor 6.3 Notes)

*	6.2.9 [89]	Be	rry: anthocyanin colour	ation of flesh [O-231, U-47]	(4.2.7)
		1	Very slightly coloured	Pinot noir – N	
		3	Slightly coloured		
		5	Coloured		
		7	Strongly coloured	Alicante Bouschet – N	
		9	Very strongly coloured		
	6.2.10 [89]	Be	rry: juiciness of flesh [(D-232, U-49]	(6.2.15)
		1	Very slightly juicy	Isabelle – N	
		2	Slightly juicy		
		3	Very juicy	Aramon noir – N	
	6.2.11	Ве	rry: firmness of flesh [0	D-235, U-48]	(6.2.17)
	[89]	We	eight necessary for cracki	ng the berries	
		1	Soft [O:3]	Perle de Csaba – B	
		2	Medium [O:5]	Razaki, Sauvignon – B	
		3	Firm [O:7]	Flame Seedless, Olivette noire – N	,
				Müller-Thurgau – B	
*	6.2.12	Ве	rry: particular flavour [D-236, U-50]	(4.2.8)
	[89]				
	[89]	0	None [O:1/U:1]	Auxerrois – B	
	[89]	0 1		Auxerrois – B Muscat d'Alexandrie – B	
	[89]				
	[89]	1 2	Muscat [O:2/U:2]	Muscat d'Alexandrie – B Isabelle – N	
	[89] 6.2.13 [89]	1 2 99 Be Ter	Muscat [O:2/U:2] Foxy [O:3/U:3] Other special flavour [6 rry: ease of detachment nsile strength necessary f	Muscat d'Alexandrie – B Isabelle – N D:5/U:4] t from pedicel [O-240, U-51] For separating berry from pedicel	(6.2.20)
	6.2.13	1 2 99 Be Ter 1	Muscat [O:2/U:2] Foxy [O:3/U:3] Other special flavour [4 rry: ease of detachment nsile strength necessary f Difficult [O:7]	Muscat d'Alexandrie – B Isabelle – N D:5/U:4] # from pedicel [O-240, U-51]	(6.2.20)
	6.2.13	1 2 99 Be Ter 1 2	Muscat [O:2/U:2] Foxy [O:3/U:3] Other special flavour [6 rry: ease of detachment nsile strength necessary f Difficult [O:7] Slightly easy	Muscat d'Alexandrie – B Isabelle – N D:5/U:4] f rom pedicel [O-240, U-51] for separating berry from pedicel Carignan – N	(6.2.20)
	6.2.13	1 2 99 Be Ter 1	Muscat [O:2/U:2] Foxy [O:3/U:3] Other special flavour [4 rry: ease of detachment nsile strength necessary f Difficult [O:7]	Muscat d'Alexandrie – B Isabelle – N D:5/U:4] t from pedicel [O-240, U-51] For separating berry from pedicel	(6.2.20)
	6.2.13	1 2 99 Be Ter 1 2 3	Muscat [O:2/U:2] Foxy [O:3/U:3] Other special flavour [6 rry: ease of detachment nsile strength necessary f Difficult [O:7] Slightly easy	Muscat d'Alexandrie – B Isabelle – N D:5/U:4] f rom pedicel [O-240, U-51] for separating berry from pedicel Carignan – N Isabelle – N	(6.2.20) (6.3.2)
	6.2.13 [89] 6.2.14	1 2 99 Be Ter 1 2 3	Muscat [O:2/U:2] Foxy [O:3/U:3] Other special flavour [6 rry: ease of detachment nsile strength necessary f Difficult [O:7] Slightly easy Very easy [O:1]	Muscat d'Alexandrie – B Isabelle – N D:5/U:4] f rom pedicel [O-240, U-51] for separating berry from pedicel Carignan – N Isabelle – N	
	6.2.13 [89] 6.2.14	1 2 99 Be Tei 1 2 3 Be	Muscat [O:2/U:2] Foxy [O:3/U:3] Other special flavour [6 rry: ease of detachment nsile strength necessary f Difficult [O:7] Slightly easy Very easy [O:1] rry: seed length [O-242]	Muscat d'Alexandrie – B Isabelle – N D:5/U:4] from pedicel [O-240, U-51] for separating berry from pedicel Carignan – N Isabelle – N	(6.3.2)

6.2.15	Seed: 100-seed weight [C	D-243]	(6.3.3)
	1 Very low	(10 mg/seed)	
	3 Low	(21-29 mg/seed)	
	5 Medium	(36-44 mg/seed)	
	7 High	(51-59 mg/seed)	
	9 Very high	(>65 mg/seed)	
6.2.16 [89]	Seed: transversal ridges of See Fig. 20	on side [O-244]	(4.3.2)
	0 Absent [O:1]	Vitis vinifera	
	1(or +) Present [O:2]	Vitis rotundifolia	
	o		

Fig. 20. Seed: transversal ridges on side

6.3 Notes

Specify here any additional information

EVALUATION

7. Pla	ant descript	ors	Evennle verieties
		The state of the state of the second state of the state o	Example varieties
*	7.1.1	Time of bud burst [O-30	
	[5-9]	Only varieties for fruit p	
		1 Very early	Perle de Csaba – B
		3 Early	Chasselas blanc – B
		5 Medium	Grenache noir – N
		7 Late	Cinsaut – N
		9 Very late	Mourvèdre – N
*	7.1.2	Time of bud burst [U-2]	
	[5-9]	Only varieties not for fru	it production
		1 Very early	
		3 Early	
		5 Medium	
		7 Late	
		9 Very late	
	7.1.3 [61-68]	Inflorescence: number of	of inflorescences per shoot [O-153] (6.2.2)
		1 Up to 1	Sultanine – B
		2 1.1 to 2	Chasselas blanc – B
		3 2.1 to 3	Riesling – B
		4 More than 3	Aris – B
*	7.1.4	Time of berry ripening (v	éraison) [O-303, U-38] (6.2.21)
	[81]		sponds with dry matter content of berries of
			ssing over the acid maximum. About 50% of
		_	and changing colour, if any
		1 Very early	Perle de Csaba – B
		3 Early	Chasselas blanc – B
		5 Medium	Riesling – B
		7 Late	Carignan noir – N
		9 Very late	Olivette noire – N
	7.1.5	Bunch length [O-202]	(6.2.5)
	[89]	(Without peduncle)	
		1 Very short	Pinot noir – N
		3 Short	Cabernet Sauvignon – N
		5 Intermediate	Müller-Thurgau – B
		7 Long	Ugni blanc – B
		9 Very long	Nehelescol – B

[89]

7.1.6 Berry: thickness of skin [O-228, U-45] (6.2.14)

Thickness of epidermis plus hypodermis. See Fig. 21

- 3 Thin (about 100 μm) Chasselas blanc B
 - 5 Medium (about 175 μ m) Carignan N
 - 7 Thick (about 250 µm) Servant B

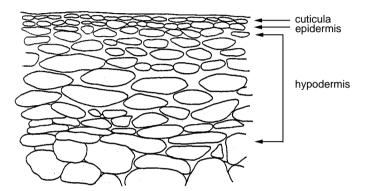


Fig. 21. Berry: thickness of skin

7.1.7 [89]	Be	Berry: pedicel length [O-238]			
	3	Short	Grenache noir – N		
	5	Intermediate	Cinsaut – N		
	7	Long	Dattier de Beyrouth		
7.1.8 [89]	Be	erry: visibility o	f hilum [O-229, U-46]	(6.3.1)	
	1	Unclear	Chasselas blanc – B		
	2	Slightly clear			
	3	Very clear	Ugni blanc – B		
7.1.9	Be	erry: must yield	I [O-233]	(6.2.16)	
[89]	(W	/ithout pedicels	, crushed and centrifuged at 3000 rpm)		
	1	Very little	(<50 ml juice/100 g berries)		
	2	Little	(50-65 ml juice/100 g berries)		
	3	Medium	(66-75 ml juice/100 g berries)		
	4	High	(76-90 ml juice/100 g berries)		
	5	Very high	(>90 ml juice/100 g berries)		

7.1.10	Physiological stage of full maturity of the berry [O-304] (6.2.23)			
[89]	(Maximur	m sugar content o	of the berry)	
	1 Very e	early	Perle de Csaba – B	
	3 Early		Chasselas blanc – B	
	5 Mediu	um	Syrah – N	
	7 Late		Carignan noir – N	
	9 Very l	late	Olivette noire – N	
7.1.11	Growth of	f axillary shoots	[O-352]	(6.1.52)
[89]	Based on	number and leng	gth of axillary shoots more t	han 2 cm long.
		of axillary shoots	within the middle third of	shoots close to
	the trunk			
	1 Very v			
	3 Weak			
	5 Mediu		Riesling – B	
	7 Strong	<i>J</i>		
	9 Very s	strong		
7.1.12 [89]	Shoot: ler	ngth of internode	es [O-353]	(6.1.53)
	1 Very s	short (<60 mm)	Rupestris du Lot	
	3 Short	(~ 90 mm)	140 Ruggeri	
	5 Mediu	um (~ 120 mm)	Chasselas Blanc – B	
	0	(~ 150 mm)	Cardinal – Rg	
	9 Very l	ong (>180 mm)	Vitis riparia	
7.1.13	Percentag	ge of berry set [(D-501]	(6.2.24)
[89]	The perce		s/bunch relative to numb	er of flowers/
		ow (<10%)		
	•	20-30%)		
		um (40-50%)		
		(60-70%)		
	9 Very l	high (>80%)		
7.1.14	Single bu	nch weight [O-5	02]	(6.2.25)
[89]	Mean valu	ue of all bunches	/shoot of 10 shoots	
	1 Very l	ow (<100 g)		
	3 Low (150-250 g)		
	5 Mediu	um (350-450 g)		
		(650-950 g)		
	9 Very l	high (>1200 g)		

 \star

★

*	7.1.15	Sir	ngle berry we	eight [O-503]		(6.2.26)	
	[89]	Mean value of each 100 berries taken from the central part of bunch of					
			bunches			•	
		1	Very low (<	1 g)			
			Low (1.7-2.3	•			
		5	Medium (3-	•			
		7	High (7-9 g)	-			
		9	Very high (
	7.1.16	Bu	Inch weight	[kg/ha] [O-504]		(6.2.27)	
[89]		-	The conversion factor	r of 1.3 converts h			
		3	Low			C	
		5	Medium				
		7	High				
	7.1.17	Su	gar content	of must [%] [O-505]		(6.2.28)	
	[89]	Specify cluster yield and method used in descriptor 7.2 Notes					
		3	Low (~ 15%	sugar)	-		
		5	Medium (~	18% sugar)			
		7	High (~ 21%	6 sugar)			
	7.1.18	То	tal acid conte	ent of must [O-506]		(6.2.29)	
	[89]	In milliequivalents: tartaric acid or sulphuric acid. Average of healthy					
		ful	lly turgescent	t berries of all bunche	es of 10 shoots		
				Milliequivalents	Tartaric	Sulphuric	
					acid [g/L]	acid [g/L]	
		1	Very low	41	3	2	
		3	Low	82	6	4	
		5	Medium	123	9	6	
		7	High	164	12	8	
		9	Very high	205	15	10	
	7.1.19 [00]	Rootstock: yield of canes/ha [O-551] (6.1.55)					
		1	Very low	Rupestr	is du Lot		
		3	Low	-			
		5	Medium	3309 Co	uderc		
		7	High				
		9	Very high	Kober 5	BB		
		7.1	. 19.1 Numbe	er of vines per hectare			
		7.1.19.2 Total length of rootstocks [m/ha]					

7.1.20 Rootstock: formation of callus (upper end) [O-552] (6.1.56) Carried out at a temperature of 25-30°C. Observed on woody cuttings. Specify method in descriptor **7.2 Notes**

1	Very low	
3	Low	41B
5	Medium	Kober 5BB
7	High	Vitis riparia 'Gloire de Montpellier'
•	W 1 · 1	

9 Very high

Medium

7.1.21 Rootstock: adventitious root formation [O-553] (6.1.57) Capability of rootstock to form adventitious roots under normal propagation conditions. Observed on woody cuttings. Specify method in descriptor **7.2 Notes**

- 1Very lowVitis berlandieri3Low
- 7 High
- 9 Very high Vitis riparia 'Gloire de Montpellier'

Kober 5BB

7.2 Notes

Specify here any additional information

5

8. Abiotic stress susceptibility

Scored under artificial and/or natural conditions, which should be clearly specified. These are coded on a susceptibility scale from 1 to 9:

- 1 Very low or no visible sign of susceptibility
- 3 Low
- 5 Intermediate
- 7 High
- 9 Very high
- 8.1 Low temperature
- 8.2 High temperature

8.3 Drought [OIV-403]

Test rootstocks after grafting with a Vitis vinifera variety

- 1 Very low [O:9] (leaves green)
- 3 Low [O:7]
- 5 Medium (leaves yellow)
- 7 High [O:3]
- 9 Very high [O:1] (leaves necrotic or leaf drop) Vitis riparia

Reference rootstocks 140 Ruggeri, 1103 Paulsen 41B, 99 Richter MG 420 A, Rupestris du Lot

8.4 High soil moisture

8.5 Iron chlorosis [OIV-401]

Assess on soils with high lime content and/or during spring on permanent wet soils. Specify in descriptor **8.7** Notes whether the accession being described is grafted, growing on its own roots, or is being used as a rootstock

		Reference	
		rootstocks	Reference scions
1	Very low [O:9] (leaves dark green)	Fercal	Grenache noir – N
3	Low [O:7] (leaves pale green	140 Ruggeri	Sangiovese –N,
	with net of fine green veins)		Dattier de
			Beyrouth – B
5	Medium (leaves yellow with green main veins)	Kober 5BB	Ugni blanc – B
7	High [O:3] (leaves yellow,	3309 Couderc	Dolcetto – N,
	<10% necrosis)		Canaiolo – N
9	Very high [O:1] (leaves yellow,	Riparia Gloire	Pinot blanc – B
	>10% necrosis, shoots stunted)	de Montpellier	

8.6 Salinity (chloride salts) [OIV-402]

Specify in descriptor **8.7** Notes whether the variety being described is grafted, growing on its own roots, or is being used as a rootstock

1	Very low [O:9] (leaves green)	V. vinifera	Sultanine – B
		(own rooted)	
3	Low [O:7]	1103 Paulsen	Servant – B
5	Medium (ends of leaf veins necrotic)	1616 C	
7	High [O:3]	3309 Couderc	Clairette – B
9	Very high [O:1]	Riparia Gloire	Cardinal – Rg
	(marginal necrosis with leaf drop)	de Montpellier	

8.7 Notes

pecify here any additional information

9. Biotic stress susceptibility

In each case, it is important to state the origin of the infestation or infection, i.e. natural, field inoculation, laboratory. Record such information in descriptor **9.5** Notes. These are coded on a susceptibility scale from 1 to 9, viz:

- 1 Very low or no visible sign of susceptibility
- 3 Low
- 5 Intermediate
- 7 High
- 9 Very high

(7.6)

(7.5)

9.1	Pests					
	9.1.1	Da	ktulosphaira vitifoliae on leaves [OIV-461]		(8.1.1)	
	Observe	gall f	Il formation on mature leaves			
		-		Reference varie	ety	
		1	Very low [O:9]	Vitis vinifera,		
			(localized necrosis, punctures, no leaf galls) Vitis cinerea		
		3	Low [O:7] (incomplete sterile leaf galls)			
		5	Medium (small fertile leaf galls)			
		7	High [O:3] (large fertile leaf galls)			
		9	Very high [O:1]	3309 Couderc		
			(very large fertile leaf galls)			
	9.1.2	Da	ktulosphaira vitifoliae on roots [OIV-462]		(8.1.2)	
		1	Very low [O:9] (localized	Vitis rotundifoli	а	
			necrosis, punctures)			
		3	Low [O:7] (necrosis isolated within bark)	Kober 5BB		
		5	Medium (necrosis penetrates central cylinder, isolated)			
		7	High [O:3] (necrosis penetrates central cylinder, isolation incomplete)			
		9	Very high [O:1]	Vitis vinifera		
			(necrosis penetrates centre			
			of central cylinder)			

9.2 Fungi

9.2.1 Botrytis cinerea Pers. Ex Fr. on leaves [OIV-458] (8.2.1) Assess all leaves of six or more vines (at least six replications) before flowering for necrotic areas

- 3 Low [O:7-9] (only a few very little, Kober 5BB limited necrotic areas)
- 5 Medium (one or more limited necrotic patches about 1 cm in diameter)
- 7 High [O:1-3] (one or more large necrotic patches on a big part of the leaf blade)

9.2.2 Botrytis cinerea Pers. ex Fr. on fruit [OIV-459] (8.2.2) Assess all fruit clusters on six or more vines (six replications). Assess before véraison for stem rot and before harvest for actual grey rot

3 Low [O:7-9] (only a few wilted or rotten Isabelle – N berries, only a few clusters slightly attacked, no drop-off of clusters)

	5 7	Medium (up to 20% wilted or rotten berries, most clusters attacked moderately, drop-off of clusters slight or none) High [O:1-3] (very many wilted or rotten berries, all clusters attacked, drop-off of clusters)
9.2.3		asmopara viticola on leaves [OIV-452] (8.2.3)
		of mildew patches on all leaves of 4-6 vines, if possible 3 weeks after
flowering	beg	
	1	Very low [O:9] Kober 5BB (tiny necrotic spots or no symptoms, neither sporulation nor mycelium)
	3	Low [O:7] (small patches <1 cm in diameter,
		little sporulation or mycelium)
	5	Medium (little patches 1-2 cm in diameter, more or less strong sporulation,
		irregular formation of mycelium)
	7	High [O:3]
		(vast patches, strong sporulation
		and abundant mycelium, leaf drop
	0	later than below)
	9	Very high [O:1]
		(vast patches or totally attacked leaf
		blades, strong sporulation and dense
		mycelium, very early leaf drop)
9.2.4 Assess all		asmopara viticola on fruit [OIV-453] $(8.2.4)$ it clusters on 4-6 vines 3 weeks after flowering begins and before
véraison		
	1	Very low [O:7-9]
		(very slight or no attack)
	3	Low (a few clusters slightly attacked, no yield reduction)
	5	Medium
	7	(20-30% of clusters attacked, yield reduced)
	7	High (50-60% of clusters attacked, yield reduced)
	9	Very high [O:1-3]
		(most or all clusters strongly attacked or killed, high yield reduction)

9.2.5 Uncinula necator (Schw.) Burr. on leaves [OIV-455] (8.2.5) Assess all leaves of 4-6 vines. Assess young leaves 3 weeks after flowering begins and mature leaves after harvest or before frost

1	Very low [O:9]	
	(tiny spots or no symptoms, neither visible	
	sporulation nor mycelium)	
3	Low [O:7]	
	(limited patches <2 cm in diameter, limited	
	sporulation and mycelium; the presence	
	of Uncinula is only indicated	
	by a slight curling of the leaf blade)	
5	Medium (patches usually limited with a	
	diameter of 2-5 cm)	
7	High [O:3]	
	(vast patches, some limited, strong	
	sporulation and abundant mycelium)	
9	Very high [O:1]	Carignan – N
	(very vast unlimited patches	U
	or totally attacked leaf blades,	
	strong sporulation and abundant mycelium)	

9.2.6 Uncinula necator (Schw.) Burr. on fruit [OIV-456] (8.2.6) Assess all fruit clusters on 4-6 vines before véraison begins and before harvest

- Low [0:7-9] Kober 5BB 3 (only a few berries attacked, only a few clusters slightly attacked, no cracked berries) 5 Medium (up to 30% of berries attacked, most clusters moderately attacked, some severely, none or only a few cracked berries) 7 High [O:1-3] Carignan - N (many berries attacked, all clusters attacked, most severely, some moderately, repeatedly cracked berries) 9.2.7 Elsinoe ampelina (Anthracnose) Very low 1 Low (small patches on the leaves 3 >1 mm in diameter)
 - 5 Medium (many leaves attacked, patches linked to each other, cancers on the young shoots)

- 7 High (strong symptoms on leaves, including on veins, petioles and tendrils, many cancers on the shoots, clusters attacked, partial production loss)
- 9 Very high (leaves, tendrils, shoots and clusters totally attacked causing shoot death and total production loss)

9.2.8	<i>Eutypa lata</i> (Eutypa dieback)			
	3	Low	Semillon, Merlot	
	5	Intermediate	Sauvignon – B	
	7	High	Cabernet Sauvignon, Ugni blanc	

9.2.9 Phomopsis viticola

9.3 Bacteria

Indicate if known

9.4 Viruses and phytoplasmas

Indicate if known

9.5 Notes

Specify here any additional information

10. Biochemical markers

10.1 Enzyme

For each enzyme, indicate the tissue analyzed and the zymogram type. A particular enzyme can be recorded as 10.1.1; 10.1.2, etc.

10.2 Other biochemical markers

(e.g. Polyphenol profile)

11. Molecular markers

Describe any specific discriminating or useful trait for this accession. Report probe-enzyme combination analyzed. Below are listed some of the basic methods most commonly used

11.1 Restriction Fragment Length Polymorphism (RFLP)

Report probe/enzyme combination (approach can be used for nuclear, chloroplast or mitochondrial genomes)

11.2 Amplified Fragment Length Polymorphism (AFLP)

Report primer pair combinations and accurate molecular size of products (used for nuclear genomes)

11.3 DNA Amplification Fingerprinting (DAF); Random Amplified Polymorphic DNA (RAPD); AP-PCR

Accurately report experimental conditions and molecular size of products (used for nuclear genomes)

11.4 Sequence-tagged microsatellites (STMS)

Report primer sequences, and accurate product sizes (can be used for nuclear or chloroplast genomes)

11.5 PCR-sequencing

Report PCR primer sequences, and derived nucleotide sequence (can be used for single copy nuclear, chloroplast or mitochondrial genomes)

11.6 Other molecular markers

12. Cytological characters

12.1 Chromosome number

12.2 Ploidy level

(e.g. aneuploid or structural rearrangement)

12.3 Pollen viability

Specify the method, i.e. germination in a solution or grain staining

12.4 Meiosis chromosome associations

Mean of 50 microspore mother cells, observed during metaphase I

12.5 Other cytological characters

(e.g. stomata density and size)

13. Identified genes

Describe any known specific mutant present in the accession

REFERENCES

- FAO. 1990. Guidelines for Soil Profile Description, 3rd edition (revised). Food and Agriculture Organization of the United Nations, International Soil Reference Information Centre, Land and Water Development Division. FAO, Rome.
- IBPGR. 1983. Descriptors for Grape. AGPG: IBPGR/83/154. IBPGR Secretariat, Rome, 93 p.
- Kornerup, A. and J.H. Wanscher. 1984. Methuen Handbook of Colour. Third edition. Methuen, London. ISBN 0-413-33400-7.
- Lorenz, D.H. et al. 1994: Phänologische Entwicklungsstadien der Weinrebe (Vitis viniferaL. ssp. vinifera). Codierung und Beschreibung nach der erweiterten BBCH-Skala." Vitic. Enol. Sci. 49(2):66-70.
- Munsell Color. 1975. Munsell Soil Color Chart. Munsell Color, Baltimore, MD, USA.
- Munsell Color. 1977. Munsell Color Charts for Plant Tissues, 2nd edition, revised. Munsell Color, Macbeth Division of Kollmorgen Corporation, Baltimore, MD 21218, USA.
- OIV. 1997. Proposition définitive de modification de la Fiche O.I.V. Office International de la Vigne et du Vin (OIV), 75008 Paris, France.
- Rana, R.S., R.L. Sapra, R.C. Agrawal and Rajeev Gambhir. 1991. Plant Genetic Resources. Documentation and Information Management. National Bureau of Plant Genetic Resources (Indian Council of Agricultural Research). New Delhi, India.
- Royal Horticultural Society. 1966, c. 1986. R.H.S. Colour Chart (edn. 1, 2). Royal Horticultural Society, London.
- UPOV. 1996. Working Paper on Revised Test Guidelines for Vine (Vitis L.). TWF/28/4 International Union for the Protection of New Varieties and Plants (UPOV), Geneva, 45 p.
- van Hintum, Th. J.L. 1993. A computer compatible system for scoring heterogeneous populations. Genetic Resources and Crop Evolution 40:133-136.

CONTRIBUTORS

Dr Umberto Almeida Camargo Grape Germplasm Curator and Breeder Empresa Brasileira da Pesquisa Agropecuária (EMBRAPA) Centro Nacional de Pesquisa da Uva e Vinho Rua Livramento, 515 Caixa Postal 130 95700-000 Benito Gonçalves RS BRAZIL

Dr Baruch Bar-Tel Examiner Plant Breeders' Rights Council Agricultural Research Organization The Volcani Center PO Box 6 Bet Dagan 50 250 ISRAEL

Dr Rudolf Becher Bundessörtenamt Prüfstelle Hassloch Böhler Str. 100 67454 - Hassloch GERMANY

Dr Hideo Bessho Institute of Horticulture Fukuoka Agricultural Research Center 1-129 Ashiki, Chikushino-shi Fukuoka-ken 818 JAPAN

Jean Michel Boursiquot Ecole Nationale Supérieure Agronomique de Montpellier (ENSA.M) Place Pierre Viala 34060 Montpellier Cedex 1 FRANCE Dr David Cain Sun World 16350 Driver Road PO Box 80298 Bakersfield, CA93380-0298 UNITED STATES

Dr Erika Dettweiler Federal Centre for Breeding Research on Cultivated Plants Institute for Grapevine Breeding Geilweilerhof 76833 Siebeldingen GERMANY

Dr Rudolph Eibach Federal Centre for Breeding Research on Cultivated Plants Institute for Grapevine Breeding Geilweilerhof 76833 Siebeldingen GERMANY

Mrs Eunice Candeias Ministério da Agricultura, Desenvolvimento Rural e das Pescas Direcçao Geral de Protecção das Culturas Edificio II da DGPC Tapada da Ajuda 1300 Lisboa PORTUGAL

Dr Angelo Costacurta Director Ampelography and Plant Breeding Section Istituto Sperimentale per la Viticoltura 31015 - Conegliano Treviso ITALY Prof. Antonio Calò Director Istituto Sperimentale per la Viticoltura 31015 - Conegliano Treviso ITALY

Mr António Ascenso Ferreira Ministério da Agricultura, Desenvolvimento Rural e das Pescas Direcçao Geral de Protecção das Culturas Edificio II da DGPC Tapada da Ajuda 1300 Lisboa PORTUGAL

María Gómez del Campo E.T.S.I. Agrónomos, U.P.M. Madrid SPAIN

Dr Nuredin Habili Agprobe Diagnostics 9, Karoola Court Hallet Cove SA5158 AUSTRALIA

Dr Nobuyuki Hirakawa Institute of Horticulture Fukuoka Agricultural Research Center 1-129 Ashiki, Chikushino-shi Fukuoka-ken 818 JAPAN

Dr Mauro Jermini Stazioni federali di ricerche agronomiche Centro di Cadenazzo 6594 Contone SWITZERLAND Dr Dominique Maigre Station fédérale de recherches en production végétale de Changins Centre viticole du Caudoz 1009 Pully SWITZERLAND

Dr Rafael Ocete Rubio Laboratori de Zoología Aplicada Facultad de Biología c/Reina Mercedes, 6 41012 - Sevilla SPAIN

Mr Carlos Pereira Godinho Ministério da Agricultura, Desenvolvimento Rural e das Pescas Direcçao Geral de Protecção das Culturas Edificio II da DGPC Tapada da Ajuda 1300 Lisboa PORTUGAL

Prof. Robert M. Pool Professor of Viticulture Cornell University New York State Agricultural Experiment Station Geneva Campus - Department of Horticultural Sciences Geneva NY 14456-0462 UNITED STATES

Professor Jean-Paul Roustan Institut National Polytechnique Ecole Nationale Superieure Agronomique de Toulouse Laboratoire des Industries Alimentaires UAINRAEthylene et Maturation des Fruits 145, Avenue de Muret 31076 Toulouse Cedex FRANCE Prof. Jing Shixi 113-410 Shengyang Agricultural University 110161 - Liaoning Shenyang CHINA

Vicente Sotés E.T.S.I. Agrónomos, U.P.M. Madrid SPAIN

Prof. Guo Xiuwu 113-410 Shengyang Agricultural University 110161 - Liaoning Shenyang CHINA

Dr Kai-Chun Zhang Forestry and Pomology Institute of Beijing RuiWangFen, XiangShan HaiDian District 100093 - Beijing CHINA

Technical Working Party For Fruit Crops

Subgroup Meeting on Grape (Vine) Conegliano, Italy, 12 - 13 February 1996

List of Participants

Jiri Soucek Head, Department of Plant Variety Rights State Institute for Agriculture Supervision and Testing Plant Variety Division Sedlec, 250 65 Libeznice CZECH REPUBLIC Jindrich Sevcik State Institute for Agriculture Supervision and Testing Testing Station Oblekovice 67181 - Znojmo CZECH REPUBLIC

Dr Rudolf Becher Bundessortenamt Prufstelle Hassloch Neustadter Str. 42 67454 - Hassloch GERMANY

Gyorgy Pernesz National Institute for Agricultural Quality Control Keleti K. u. 24 1024 - Budapest HUNGARY

Prof. Antonio Calo Director Istituto Sperimentale per la Viticoltura Via XXVIII Aprile 26 BP 310135 - Conegliano - Treviso ITALY

Dr Angelo Costacurta Istituto Sperimentale per la Viticoltura Sezione Ampelografia e Miglioramento Genetico Via XXVIII Aprile 26 BP 310135 - Conegliano - Treviso ITALY

Dr Antonio Bergamini c/o Istituto Sperimentale per la Frutticoltura I-38057 Pergine Trento ITALY Selerina Cancellier Istituto Sperimentale per la Viticoltura Sezione Ampelografia e Miglioramento Genetico Via XXVIII Aprile 26 BP 310135 - Conegliano - Treviso ITALY

Yoshio Hattori Seeds and Seedlings Division Ministry of Agriculture, Forestry and Fisheries 1-2-1 Kasumigaseki, Chiyoda-ku Tokyo 100 JAPAN

Vicente Sotes Departamento de Producción Vegetal Escuela de Fitotecnia ETSI Agrónomos Ciudad Universitaria s/n 28040 Madrid SPAIN

María Gomez-Campo Departamento de Producción Vegetal Escuela de Fitotecnia ETSI Agrónomos Ciudad Universitaria s/n 28040 Madrid SPAIN

Observer States

Diamanto Manolakou Ministry of Agriculture 2, Acharnon Street 101-76 Athens GREECE

Lina Liousa Ministry of Agriculture Variety Research Institute of Cultivated Plants 2, Acharnon Street 101-76 Athens GREECE

Observer Organizations

International Vine and Wine Office (OIV) Jean-Michel Boursiquot Scientific Secretary of the Commission of the OIV UFR Viticulture, ENSAM Place Viala 34060 Montpellier Cedex FRANCE

International Plant Genetic Resources Institute (IPGRI) Stefano Padulosi Scientist Underutilized Mediterranean Species Via delle Sette Chiese, 142 00145 Rome ITALY

Adriana Alercia Germplasm Information Professional Via delle Sette Chiese, 142 00145 Rome ITALY

Grape Crop Germplasm Committee Members

Dr P. Freese Winegrow 13700 Chalk Hill Road Healdsburg, CA95448 USA Tel: 707-433-5969 Fax: 707-433-5563 Email: pkfreese@compuserve.com

Dr Carole P. Meredith Univ. of California Davis, CA95616 USA Tel: 916-752-7535 Fax: 916-752-0382 Email: cpmeredith@ucdavis.edu Dr Bruce Reisch, Chair Dept. of Horticultural Sciences NYS Agric Expt Station Cornell Univ Geneva, NY 14456 USA Tel: 315-787-2239 Fax: 315-787-2216 Email: bruce_reisch@cornell.edu

Dr Jim Wolpert Dept. of Viticulture and Enology Univ. of California Davis, CA95616 USA Tel: 916-752-1380 Fax: 916-752-0382 Email: jawolpert@ucdavis.edu

Dr Andrew Reynolds Associate Professor, Viticulture Brock University Cool Climate Oenology & Viticulture Institute 500 Glenridge Road St. Catherines, ON L2S 3A1 CANADA Tel: 905-688-5550 Fax: 905-641-0406 Email: areynold@spartan.ac.brocku.ca

Dr Carmo Candolfi Dept. Horticulture Oregon State University Corvallis, OR 97331-7304 USA Tel: 541-737-5436 Fax: 541-737-3479 Email: carmo@bcc.orst.edu **Charles Hossom Columbia Crest Winery** Box 231 Patterson, WA99345 USA Tel: 509-875-2061 Fax: 509-875-2568 **Richard Gahagan** BATF 5200 North Palm Avenue, Suite 204 Fresno, CA93704 USA Tel: 209-487-5093 Fax: 209-487-5983 Dr Robert Pool **Dept. of Horticultural Sciences** New York State Agricultural Experiment Station **Cornell University** Geneva, NY 14456 USA Tel: 315-787-2238

Fax: 315-787-2216 Email: bob_pool@cornell.edu

Dr Andrew Walker, Vice Chair Department of Viticulture and Enology University of California Davis, CA95616 USA Tel: 916-752-0902 Fax: 916-752-0382 Email: fzawalke@bullwinkle.ucdavis.edu Dr Nancy Irelan E&J Gallo Winery Genetics Group PO Box 1130 Modesto, CA95353 USA Tel: 209-579-4424 Fax: 209-579-7067 Email: nancy.irelan@ejgallo.com

Dr Bob Wample Washington State University IAREC Prosser, WA99350 USA Tel: 509-786-8886 Fax: 509-786-4635 Email: wample@beta.tricity.wsu.edu

Dr Jiang Lu Center for Viticultural Science Florida A&M University Tallahassee, FL93727 USA Tel: 904-599-3996 Fax: 904-561-2617 Email: JLU@NS1.FAMU.EDU

Dr Dave Cain 16350 Driver Road PO Box 80298 Bakersfield, CA93380-0298 USA Tel: 805-392-5172 Fax: 805-758-3651 Dr Jim Luby Horticultural Sciences University of Minnesota 1970 Folwell Avenue St. Paul, MN 55108 USA Tel: 612-624-3453 Fax: 612-624-4941 Email: lubyx001@maroon.tc.umn.edu

Dr George White - Ex-officio National Germplasm Repository University of California Davis, CA95616-8607 USA Tel: 916-752-7009 Fax: 916-752-5974 Email: davgw@sun.ars-grin.gov

Dr Arnold Tschanz - Ex-officio USDA-APHIS-PPQ-NPGQC Bldg. 580 BARC West 6505 Belcrest Road Beltsville, MD 20705 USA Tel: 301-504-7139 Fax: 301-504-8539 Email: atschanz@aphis.usda.gov

Dr Mark Bohning - Ex-officio National Germplasm Resources Laboratory 4th Floor, Building 003, BARC-West 10300 Baltimore Avenue Beltsville, MD 20705-2350 USA Tel: 301-504-6133 Fax: 301-504-5536 Email: dbmumb@sun.ars-grin.gov Dr Warren Lamboy - Ex-officio USDA-ARS Plant Genetic Resources Unit Cornell University Geneva, NY 14456 USA Tel: 315-787-2359 Fax: 315-787-2339 Email: warren_lamboy@cornell.edu

Dr James McFerson - Ex-officio Research Leader USDA-ARS-PGRU Geneva, NY 14456 USA Tel: 315-787-2356 Fax: 315-787-2339 Email: jrm7@cornell.edu

Dr Roger Lawson - Ex-officio USDA, ARS, NPS Room 234, Building 005, BARC-West 10300 Baltimore Avenue Beltsville, MD 20705-2350 USA Tel: 301-504-5912 Fax: 301-504-5467

Bruce Reisch Horticultural Sciences NYS Agricultural Experiment Station Cornell University Geneva, NY 14456 USA Tel: 315-787-2239 Fax: 315-787-2216 Email: bir1@nysaes.cornell.edu

ACKNOWLEDGEMENTS

IPGRI wishes to place on record their sincere thanks to the numerous grapevine workers around the world who have contributed directly or indirectly to the development of **Descriptors for Grapevine**.

Ms Adriana Alercia supervised and coordinated the production of the text up to the prepublication stage and provided scientific and technical expertise. Ms Linda Sears edited the text, and Ms Patrizia Tazza designed the cover and prepared the layout. Mr Paul Stapleton managed the production of the publication. Ir. Tom Hazekamp provided scientific direction and supervised the overall production.

The following IPGRI staff provided substantial technical advice: Drs M. Diekmann, F. Engelmann and T. Hodgkin.